# Thirty thousand-year-old evidence of plant food processing

## Anna Revedin<sup>a,1</sup>, Biancamaria Aranguren<sup>b</sup>, Roberto Becattini<sup>a</sup>, Laura Longo<sup>c</sup>, Emanuele Marconi<sup>d</sup>, Marta Mariotti Lippi<sup>e</sup>, Natalia Skakun<sup>f</sup>, Andrey Sinitsyn<sup>f</sup>, Elena Spiridonova<sup>g</sup>, and Jiří Svoboda<sup>h,i</sup>

<sup>a</sup>lstituto Italiano di Preistoria e Protostoria, Florence 50121, Italy; <sup>b</sup>Soprintendenza per i Beni Archeologici per la Toscana, Florence 50121, Italy; <sup>c</sup>Dipartimento di Scienze Ambientali "G. Sarfatti"–Unità di Ricerca Ecologia Preistorica, University of Siena and Museo Civico di Storia Naturale, Verona 37129, Italy; <sup>d</sup>Scienze e Tecnologie Alimentari, Facoltà di Agraria, University of Molise, Società Italiana di Scienze e Tecnologie Alimentari, Campobasso 80100, Italy; <sup>e</sup>Dipartimento di Biologia Evoluzionistica-Biologia Vegetale, University of Florence, Florence 50121, Italy; <sup>f</sup>Institute for the History of Material Culture, Russian Academy of Sciences, Saint Petersburg 191186, Russia; <sup>9</sup>Institute of Archaeology, Russian Academy of Sciences, Moscow 140127, Russia; <sup>h</sup>Department of Anthropology, Faculty of Science, Masaryk University, Kotlarska 2, Brno, Czech Republic; and <sup>I</sup>Institute of Archaeology, Academy of Science of Czech Republic, Kralovopolska 147, Brno, Czech Republic

Edited\* by Erik Trinkaus, Washington University, St. Louis, MO, and approved September 7, 2010 (received for review May 21, 2010)

European Paleolithic subsistence is assumed to have been largely based on animal protein and fat, whereas evidence for plant consumption is rare. We present evidence of starch grains from various wild plants on the surfaces of grinding tools at the sites of Bilancino II (Italy), Kostenki 16–Uglyanka (Russia), and Pavlov VI (Czech Republic). The samples originate from a variety of geographical and environmental contexts, ranging from northeastern Europe to the central Mediterranean, and dated to the Mid-Upper Paleolithic (Gravettian and Gorodtsovian). The three sites suggest that vegetal food processing, and possibly the production of flour, was a common practice, widespread across Europe from at least ~30,000 y ago. It is likely that high energy content plant foods were available and were used as components of the food economy of these mobile hunter–gatherers.

flour | Upper Paleolithic | grindstones | diet | starch grains

urrently evidence for the Paleolithic human diet is obtained Cfrom bone chemistry, dental microwear, and zooarchaeological and archaeobotanical remains (1, 2). For a variety of taphonomic and analytical reasons, the last form of evidence is rare at Paleolithic sites, and Paleolithic populations are primarily considered as hunters. Previous studies at Dolní Věstonice, Klisoura, Kebara, and Ohalo (3-7) identified plant remains, plausibly representing an important element of the diet, and the last-mentioned site also documents routine processing of wild cereals and effective methods for cooking ground seeds. A number of Upper Paleolithic sites also yielded grindstones (8-10), some of which may have served for grinding plant tissue, whereas others were used for grinding ochre (11). Here we report on starch grains recovered on grinding stones from three Mid-Upper Paleolithic (Gravettian or Gorodtsovian) sites across Europe: Bilancino II in Italy (12), Kostenki 16 in Russia (13), and Pavlov VI in the Czech Republic (14).

#### The Sites

Bilancino II (Mugello Valley, Italy) is an open-air settlement located on an alluvial terrace along the Sieve River, ~238 m above sea level, in the vicinity of a wetland where substantial numbers of hygrophylic plants were palynologically identified (15). The area was dominated by grasses and sedges (Gramineae and Cyperaceae). Analysis of the spatial distribution of finds throughout the 120 m<sup>2</sup> of the living floor and the lithic refittings indicate a single period of occupation of the site (Fig. S1), belonging to the Gravettian. This phase fits with the three accelerator mass spectrometry (AMS) <sup>14</sup>C dates, the most reliable of which is the oldest (from a hearth): 28,298 ± 301 calibrated (cal) BC (Beta–106549) (12).

Kostenki 16 (Uglyanka), a part of the Kostenki site complex, is an open-air site located on a small promontory formed by the broad Pokrovsky Valley, Russia, on the main left branch of the valley (Fig. S2). Pollen analysis indicates an unstable climatic alternation during the transition from warmer to colder interstadial conditions and a limited extent of forest (13). On the basis of its stratigraphic position within the upper humic bed, the cultural layer of the site belongs to the middle chronological group of the Kostenki sites. Typologically, the lithic assemblage forms an independent Upper Paleolithic entity called the Gorodtsovian, and it is dated by a series of radiometric dates (16); cal BC radiocarbon dates for Kostenki 16 (Uglyanka) are  $28,087 \pm 253$  (LE- $\Pi$ E-1431),  $30,106 \pm 953$  (LE-5270),  $29,464 \pm 562$  (GIN-8033),  $30,786 \pm 520$  (GIN-8031), and  $31,904 \pm 698$  (LE-74126).

Pavlov VI (southern Moravia, Czech Republic) is a newly discovered site of the Dolní Věstonice–Pavlov–Milovice complex, located on the northeastern slopes of the Pavlov Hills, at an altitude of  $\approx 200$  m a.s.l., above what was previously the Dyje River floodplain. Pollen analysis from nearby sites of the same complex and age (Dolní Věstonice, Bulhary) indicates extensive pine and birch forest with Cyperaceae and Gramineae as the dominant herbs (17). Pavlov VI represents an isolated hunting site of ~5 m in diameter, with the remains of two mammoths, a central hearth, and surrounding pits (Fig. S3). This unit belongs to the earlier Gravettian (Pavlovian) as represented at the nearby larger sites. This typology matches with the <sup>14</sup>C dates obtained from Pavlov VI: 28,985 ± 337 cal BC (GrA 37627), 29,078 ± 339 cal BC (GrA 37628), and 29,482 ± 288 cal BC (OxA 18306).

Lithic Use-Wear Analysis. At Bilancino II, two sandstone cobbles were analyzed; the larger artifact was used as a grindstone (passive element) and the smaller one as a grinder pestle (active element) (Fig. 14). The grindstone "A" (13.6 cm long) has asymmetric deep wear on the surface, which appears abraded and leveled due to resting percussion (8). The grinding was evidently performed using little force and was adapted to the softness of the worked material (mainly cattail rhizomes) (18). Pestle "B" (11.4 cm long) reveals two areas of use wear: surface b, where the top grains are leveled and abraded by diffuse thrusting percussion, and rounded extremity b1, showing percussion impact related to thrusting percussion.

Use-wear analysis of the associated lithic industry revealed organic residue, probably of vegetable origin, on the active edge of some Noailles burins. On the basis of experimental archaeology and ethnoarchaeological analogies, these highly specialized tool types were probably used for the separation of the vegetable fibers from cattail (*Typha*) leaves (12).

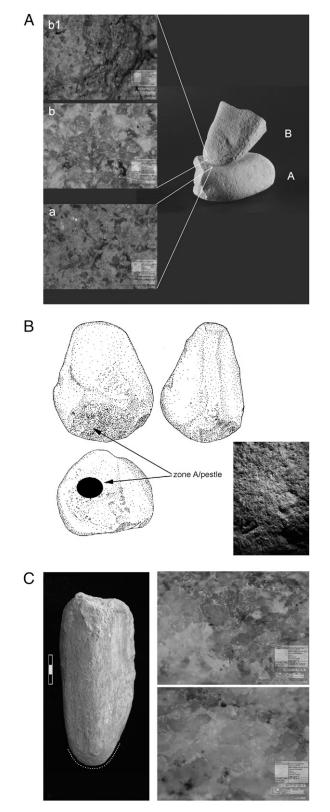
Author contributions: A.R., B.A., L.L., and M.M.L. designed research; A.R., B.A., L.L., M.M.L., A.S., and J.S. performed research; R.B., L.L., E.M., N.S., and E.S. analyzed data; and A.R., B.A., L.L., M.M.L., and J.S. wrote the paper.

The authors declare no conflict of interest.

<sup>\*</sup>This Direct Submission article had a prearranged editor.

<sup>&</sup>lt;sup>1</sup>To whom correspondence should be addressed. E-mail: annarevedin@iipp.it.

This article contains supporting information online at www.pnas.org/lookup/suppl/doi:10. 1073/pnas.1006993107/-/DCSupplemental.



**Fig. 1.** (*A*) Bilancino II grindstone and pestle grinder and wear traces. (*B*) Kostenki 16-Uglyanka, pestle and wear traces (*C*) Pavlov VI pestle grinder and wear traces.

At Kostenki 16, we analyzed a pestle-like tool made of a coarsegrained cobble with a trapezoid/subpyramidal/flat-convex form sizing  $11.1 \times 9.2 \times 7.7$  cm. Use-wear traces identified on this item are related to three different functions (pestle, anvil, and hammer) (Fig. S4). Zone A (Fig. 1*B*) shows that the lower broad, slightly convex end of the tool was used for grinding vegetal materials, moving it like a pestle. Traces of use are concentrated mostly on a convex extremity and occasionally occur on the lateral edges. This location suggests that grinding took place on the slightly concave surface of a soft stone slab (not in a mortar, because there are no further traces on the lateral faces).

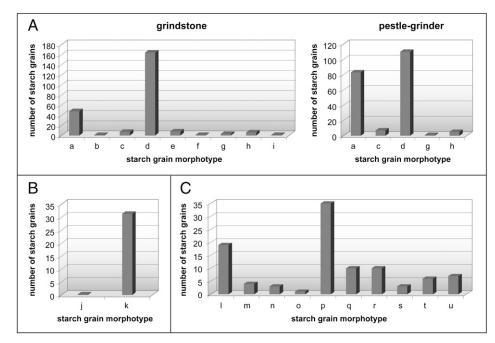
At Pavlov VI, we analyzed a pestle grinder (Fig. 1*C*) with a rounded (pointed) end that was worked with a thrusting percussion. On the edge merging toward the lower surface of this rounded end, there is leveling of the top grains, associated with some short striations, as also noted on the Bilancino II pestle grinder (12, 18). Some fissuring and fracturing within the largest grains is also evident. Both grinding and pounding appear to have been used simultaneously during the processing.

Starch Analysis. At Bilancino II, a large number of starch grains of different sizes and shapes were observed both on the grindstone and on the pestle grinder (Fig. 2 and Figs. S5 and S6) (12). The preservation of the grains is not always good, which can be explained in particular for the grindstone where the traces illustrate intensive and prolonged use. On both artifacts the best represented grains are those referred to as morphotypes a and d (Fig. 2A). The starch grains of morphotype a (Fig. 3A), which are slightly angular to angular without evident centric hila, might belong to Gramineae. Among these, the grains, which are slightly angular, with hardly visible centric, point-shaped hila and adequate dimensions (in the sample measuring 9-14 µm), appeared very similar to those of Brachypodium (Fig. 3G) or related genera. These grasses have caryopses that are easy to grind and can grow in environments similar to that of Bilancino II (15). Morphotype d consists of grains in a poor state of preservation, with circular-elliptic contours and without an evident hilum (Fig. 3B). It is not possible to make an attribution, but it could be suggested that these are grains, possibly damaged by grinding, originally belonging to morphotype e. The morphotype e (Fig. 2A) consists of grains of circular-elliptic contours with a centric Y-shaped hilum; in the sample, those ranging from 13 to 18 µm (Fig. 3C) may be attributed to Typha spp., which is listed in the pollen spectra of Bilancino II (15) and has starch-rich rhizomes (Fig. 3H and Fig. S5). Considering the size distribution of the morphotype e grains, the mode of the measured values is closer to that calculated for Typha angustifolia (narrow leaf cattail) than to that of Typha latifolia (broadleaf cattail) (Table 1).

A few small angular-compounds grains recovered on the pestle (Fig. 24, morphotype c), with single grains ranging from 4 to 6.5  $\mu$ m in size, could represent *Sparganium* (bur reed) (Fig. 3*I*). The similarity of the wear traces and the types of the starch grains recovered on the two artifacts at Bilancino (Fig. 1*A*) confirmed that they were used together.

At Kostenki 16, only a few starch grains were recovered on the surface of the pestle (probably due to previous washing). The majority of the grains were circular/elliptic, and all were in a poor state of preservation (Fig. 2*B*, morphotype k). They ranged in size from 2.5 to 37  $\mu$ m. The highest frequency is in the range from 5 to 10  $\mu$ m. The latter may be tentatively attributed to *Botrychium* (moonworts), a fern that was widespread around the site (13) and is characterized by a starch-rich root that is easy to grind. Nevertheless, the scarcity of the grains makes it impossible to arrive at a definitive source.

At Pavlov VI, among the various nonflaked stone tools examined, only one of the cobbles ( $18 \times 8.4$  cm) provides evidence of vegetal residues and wear traces. Many starch grains in a good state of preservation (Fig. 3 *D*–*F* and Fig. S5) were found on the surface of the pestle grinder. The grains vary in size (from 3 to 30 µm) and many of them present a well-defined centric hilum (Fig. 2*C*). Occasionally, lamellae (the strata formed during the starch grain growth, Fig. 3*F*) could also be observed. Many grains are angular



**Fig. 2.** (*A*) Bilancino II, starch grains from grindstone and pestle grinder. a: angular, size range  $3-22 \mu$ m, hilum not evident. b: angular, size 23 µm, hilum star shaped. c: angular–compound, size range  $4-32 \mu$ m, hilum not evident. d: circular–elliptic, size range  $2-42 \mu$ m, hilum not evident. e: circular–elliptic, size range  $13-25 \mu$ m, hilum Y shaped. f: circular–elliptic, size 24 µm; hilum X shaped. g: elliptic, size range  $16-40 \mu$ m, hilum linear. h: reniform, size range  $10-32 \mu$ m, hilum not evident. i: reniform, size 27 µm, hilum V shaped. (*B*) Kostenki 16–Uglyanka, starch grains from pestle j: angular–compound, size 7 µm, hilum not evident. (*C*) Pavlov VI starch grains from pestle grinder. I: angular, size range  $2-37 \mu$ m, hilum N shaped. n: angular, size range  $6-11 \mu$ m, hilum star shaped. o: angular, size 15 µm, hilum linear. p: circular–elliptic, size range  $3-30 \mu$ m, hilum not evident. q: circular–elliptic, size range  $5-15 \mu$ m, hilum Y shaped. r: circular–elliptic, size range  $3-17 \mu$ m, hilum X shaped. size range  $5-15 \mu$ m, hilum Y shaped. r: circular–elliptic, size range  $3-17 \mu$ m, hilum Star shaped. t: circular–elliptic, size range  $3-17 \mu$ m, hilum X shaped. t: circular–elliptic, size range  $8-18 \mu$ m, hilum linear. u: circular–elliptic, size range  $4-18 \mu$ m, hilum circular.

(Fig. 3D) or slightly angular with centric hila, generally hardly visible (morphotype 1); this morphotype may be attributed to several taxa and identification is not possible at present because it calls for more extensive archaeobotanical data from the site. Most of the grains are circular elliptic, ranging from 15 to  $17 \mu m$ . The circular-elliptic grains without an evident hilum (Fig. 3*E*, morphotype p) most probably also originate from more than one plant. The circular-elliptic grains with a Y-shaped hilum (Fig. 3*F*, morphotype q) are similar to those of *Typha* (cattail) and might belong to the same species as in Bilancino II; nevertheless, it should be noted that the occurrence of this plant is only occasionally recorded in the area (17). Other starch grains are similar to those of *Botrychium* (moonworts) (Fig. 3*J*), which is in the pollen spectra of the Mo-

ravian Upper Paleolithic (17, 19). The variety of the starch grains confirms the use of flour of numerous plant species, in accordance with the floral richness of the site.

### **Discussion and Conclusions**

European Paleolithic populations are generally considered to have been predominantly carnivorous, because the evidence for plant subsistence is limited. However, ethnographic analogy and nutritional studies stress the need for a high percentage of nonprotein macronutrients (which can include plant foods) to integrate the diet. We are now able to add evidence for plant food processing, on the basis of the recovery of flour residues on coarse (heavy-duty) tools across Europe up to 30,000 y ago:

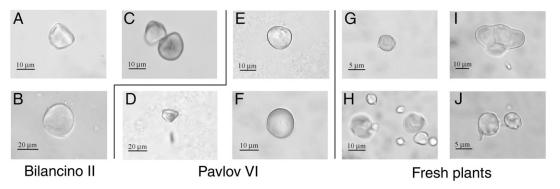


Fig. 3. Starch grains. (A) From Bilancino pestle grinder: morphotype a, angular grain, hilum not evident. (B) From Bilancino pestle grinder: morphotype d, circular–elliptic, hilum not evident. (C) From Bilancino grindstone: morphotype e, circular–elliptic grain, hilum Y shaped. (D) From Pavlov pestle grinder, morphotype I, angular grain, hilum not evident. (E) From Pavlov pestle grinder: morphotype p, circular–elliptic, hilum not evident. (F) From Pavlov pestle grinder: morphotype p, circular–elliptic, hilum not evident. (F) From Pavlov pestle grinder: morphotype q, circular–elliptic, hilum not evident. (F) From Pavlov pestle grinder: morphotype q, circular–elliptic, hilum not evident. (F) From Pavlov pestle grinder: morphotype q, circular–elliptic, hilum not evident. (I) Sparganium erectum (fresh plant). (J) Botrychium ternatum (fresh plant).

#### Table 1. Distinctive features of the starch grains of reference plants

IAS D

Plant			Diameter/main axis, μm				
	Part of plant processed	General shape	Range	Media	Moda	Hilum	
Ophioglossaceae: Botrychium ternatum (Thunb.) Sw.	Root	Simple, circular–elliptic in outline, sometimes slightly angular	5–15	7.7	7.5	Generally not evident, centric; rarely X shaped	
Rosaceae: Alchemilla vulgaris L.	Root	Simple, circular–elliptic	3–17	6.2	5	Centric, Y shaped	
Compositae: Arctium lappa L.	Root	Simple circular–elliptic	5–30	15	15	Not evident; extinction cross radially symmetrical	
Lactuca tuberosa A.Chev.			13–21	17.6	17.5		
Gramineae: Brachypodium ramosum (L.) R. et S.	caryopsis	Simple, slightly angular or circular–elliptic	3–16	9.5	5.5	Generally hardly visible, sometimes centric, point shaped or shortly linear; extinction cross radially symmetrical	
Bromus secalinus L.		Simple, circular–elliptic	4–10	5.7	5	Generally not evident, sometimes linear and extinction cross bilaterally symmetrical	
Umbelliferae: Anthriscus caucalis M. Bieb.	Root	Simple, subangular	7–21	13.2	15	Generally not evident; rarely star shaped, centric; crosses radially symmetrical or asymmetrical; extra arms sometimes present	
Cyperaceae: Cyperus badius Desf.	Seed	Simple, slightly angular or subangular	4–20	10.1	7.5	Not evident; extinction cross radially symmetrical	
Scirpus lacustris L.			3–9	5.2	4.5		
Polygonaceae: Polygonum hydropiper L.	Root	Simple, subangular or angular	3–9	5.4	5	Not evident; extinction cross radially symmetrical	
Sparganiaceae: Sparganium erectum L.	Rhizome	Compound; individual grains angular, easily separable	4–16	7.7	7	Hardly visible, centric or subcentric	
Typhaceae: Typha angustifolia L.	Rhizome	Simple, circular–elliptic or subcircular; compound grains,	4–18	8	5	Centric, Y shaped, sometimes not evident, very rarely X shaped or	
Typha latifolia L.		2–4 grains per group, sporadically occur. Lamellae visible in some of the larger grains	3–18	10.1	11	linear; extinction cross radially symmetrical	

a grindstone and the related pestle grinder from Bilancino II (Italy), a pestle grinder from Pavlov VI (Czech Republic), and a multifunctional tool from Kostenki 16 (Uglyanka) (Russia). Investigations using starch analysis and use-wear analysis of all of these implements show that the grinding and pounding of wild food plants were performed relatively early in the Upper Paleolithic.

A large number of plant families are likely to have been involved in the diet. Generally, the reasons for choosing a plant for food are dictated by its dominance in the local vegetation, as well as by its size and appearance (20). The wide size range and the different morphologies of the starch grains recovered on the grindstone and the pestle grinders at both Bilancino II and Pavlov VI suggest that they were used for grinding more than one plant species and possibly for other purposes.

The starch grains recovered on these objects appear to be mostly of cattail and fern. Both of these have underground storage organs (USOs) (4), they are rich in starch and, as such, they represent a significant source of carbohydrates and energy. The best-preserved grains, and hence those that are easier to identify, most likely derive from the last grinding episode. Consequently, the best-preserved grains do not necessarily belong to the most used species. On the basis of our experiments in terms of energy availability (12), the composition of cattail rhizome flour is similar

Table 2. Energy and proximate composition of Typha and Triticum dicoccon meals (per 100 g					
wb, standardized at 14.5% moisture)					

	Typha:	Triticum dicoccon (29)			
Energy and proximate composition	Ryzome flour	Whole meal	Refined flour		
Energy (kcal; kJ)	266–1,128	307–1,302	329–1,394		
Protein	9.1	11.9	11.0		
Lipid	2.2	2.8	1.7		
Total dietary fiber	17.3	10.4	4.7		
Insoluble	14.1	8.2	3.0		
Soluble	3.2	2.2	1.7		
Soluble/total	0.18	0.21	0.36		
Available/digestible carbohydrates	52.5	58.7	67.3		

to that found in emmer whole meal (21) (cattail flour, kcal/kJ 266/1, 128; emmer flour, kcal/kJ 307/1,302, per 100 g wet basis (wb), standardized at 14.5% moisture) (Table 2 and *SI Methods*).

The flour would have undergone a multistep processing involving root peeling, drying, and finally grinding using specific tools (Fig. S7). After this, the flour needed to be cooked to obtain a suitable and digestible food. Studies of current human diets suggest that cooking is essential because raw food, as such, cannot supply sufficient calories (22). More specifically, the practices that we can reconstruct demonstrate knowledge in the Gravettian populations of Europe (Fig. S8) of the starch-rich portions of edible plants, combined with the ability to transform them to produce a complex dried product (flour). This would have allowed them greater independence from environmental and seasonal fluctuations.

Such a capacity for complex food plant processing could be a part of a Mid-Upper Paleolithic behavioral package (2, 23, 24), with consequences for diversified subsistence strategies and demographic changes in these populations (25).

#### Methods

For the use-wear analysis, selected artifacts from the three sites were analyzed using both low power and high power approaches (LPA and HPA), in addition to digital microscopy. The recognition and description of use-wear traces were carried out by means of LPA [Leika MZ6 (10–40×)] and HPA via the application to wear-trace analysis of the combined potential of the digital microscope (Hirox KH-7700), metallographic microscopy, and SEM. The terminology applied has been used in recent studies (12). The study of functioning (kinematics) and their function (processing systems) was performed

- Hardy BL (2010) Climatic variability and plant food distribution in Pleistocene Europe: Implications for Neanderthal diet and subsistence. *Quat Sci Rev* 29:662–679.
- Richards MP, Trinkaus E (2009) Isotopic evidence for the diets of European Neanderthals and early modern humans. Proc Natl Acad Sci USA 106:16034–16039.
- Mason SLR, Hatler JG, Hillman GC (1994) Preliminary investigation of plant macroremains from Dolní Věstonice II, and its implications for the role of plant foods in Paleolithic and Mesolithic Europe. *Antiquity* 68:48–57.
- 4. Karkanas P, et al. (2004) The earliest evidence for clay hearths: Aurignacian features in Klisoura Cave I, southern Greece. *Antiquity* 78:513–525.
- Lev E, Kislev ME, Bar-Yosef O (2005) Mousterian vegetal food in Kebara Cave, Mt. Carmel. J Archaeol Sci 32:475–484.
- Piperno DR, Weiss E, Holst I, Nadel D (2004) Processing of wild cereal grains in the Upper Palaeolithic revealed by starch grain analysis. *Nature* 430:670–673.
- Weiss E, Kislev ME, Simchoni O, Nadel D, Tschauner H (2008) Plant-food preparation area on an Upper Paleolithic brush hut floor at Ohalo II. Israel. J Archaeol Sci 35:2400–2414.
- de Beaune SA (2004) The invention of technology: Prehistory and cognition. Curr Anthropol 45:139–162.
- 9. Aranguren B, Becattini R, Mariotti Lippi M, Revedin A (2007) Grinding flour in Upper Palaeolithic Europe (25,000 years bp). *Antiquity* 81:845–855.
- de Beaune SA (1989) Essai d'une classification typologique des galets et plaquettes utilisés au paléolithique. Gallia préhistoire 31:27–64.
- Svoboda J, Přichystal A (2005) Pavlov I Southeast, ed Svoboda J (Institute of Archaeology, Brno, Czech Republic), pp 148–166.
- Aranguren B, Revedin A, eds (2008) Bilancino: A 30,000 Years Ago Camp-Site in Mugello, Florence (Istituto Italiano di Preistoria e Protostoria, Florence, Italy) (in Italian, English).
- Holliday VT, et al. (2007) Geoarchaeology of the Kostenki–Borshchevo Sites, Don River Valley, Russia. Geoarchaeology 22:181–228.
- Svoboda J, et al. (2009) Pavlov VI: An Upper Paleolithic living unit. Antiquity 83: 282–295.
- Aranguren B, et al. (2003) The role of environment in prehistoric hunter-gatherer behavior. eds Patou-Mathis M, Bocherens H (Actes du XVI Congrès UISPP, Liège, Belgium, 2001) Sect 3, Colloque C3.1:171–179 (in French).
- Sinitsyn AA, Hoffecker JF (2006) Radiocarbon dating and chronology of the Early Upper Paleolithic at Kostienki. Quat Int 152–153:164–174.
- Rybníčková E, Rybníček K (1991) Palaeovegetational Development in Europe (Pan-European Palaeobotanical Conference, Vienna) (Natural History Museum, Vienna) pp 73–79.
- Aranguren B, Longo L, Lunardi A, Revedin A (2008) "Prehistoric Technology" 40 Years Later: Functional Studies and the Russian Legacy, eds Longo L, Skakun N (Archaeopress, Oxford), Vol BAR 1783, pp 121–130.
- Svoboda J, Ložek V, Svoboda H, Škrdla P (1994) Předmostí after 110 years. J Field Archaeol 21:457–472.
- Erban Procheş Ş, Wilson JRU, Vamosi JC, Richardson DM (2008) Plant diversity in the human diet: Weak phylogenetic signal indicates breadth. *Bioscience* 58:151–159.
- 21. Marconi E, Cubadda R (2004) Specialty Grains for Food and Feed, Chapter 4, eds Abdelaal E, Wood P (AACC St Paul, MN, USA), pp 63–108.
- 22. Wrangham R, Conklin-Brittain N (2003) 'Cooking as a biological trait'. Comp Biochem Physiol A Mol Integr Physiol 136:35–46.

combining wear traces, experimental reconstruction, and residue analyses on the active surfaces of the four grindstones used.

For the starch grain analysis, small surfaces of each stone were selected according to the macroscopic wear traces, and they were sampled using running distilled water to remove sediment. The residues were processed following Barton et al. (26), using zinc chloride for the heavy liquid separation. Starch grains were observed through light microscopy after iodine/ potassium iodide (IKI) staining (27) or under a polarizing microscope (Fig. 55). For the identification, literature (6, 28, 29) and reference materials were used, including portions of fresh plants and exsiccata (Table 1). However, the identification of plant starch grains is not easy, due to the scarcity of reference material and literature. When studying new environments, new reference material including all of the potential plants of interest needs to be established. The choice of the reference plants was made on the basis of all available data, particularly the pollen results from Bilancino (15) and Kostenki (30) and in the vicinity of Pavlov (17). When the identification of the pollen grains did not reach the species level, plants currently common in the environmental contexts documented in the pollen spectra were considered, following the available literature (31-45).

We used different names (letters) to indicate the morphotypes from the sites even when they were very similar. This decision was dictated by the fact that the sites are located in different areas of Europe, where the flora was possibly not the same.

ACKNOWLEDGMENTS. The Istituto Italiano di Preistoria e Protostoria funded this project *Vegetable Resources in the Palaeolithic* (Istituto Italiano di Preistoria e Protostoria Grant 2/2007), and this work was also supported by the Soprintendenza per i Beni Archeologici della Toscana (2008). For access to the digital microscopy and SEM equipment, we thank the Department of Environmental Sciences of the University of Siena (Italy) for support ("Great Infrastructures" Grant 2008/1/4).

- Stiner MC, Kuhn SL (2009) The Evolution of Hominin Diets: Integrating Approaches to the Study of Palaeolithic Subsistence, eds Hublin J-J, Richards MP (Springer Science+ Business Media), pp 157–169.
- 24. Soffer O (2009) Sourcebook of Paleolithic Transitions, eds Camps M, Chauhan P (Springer Science+Business Media), pp 43–64.
- Hockett BH, Haws J (2003) Nutritional ecology and diachronic trends in Paleolithic diet and health. Evol Anthropol 12:211–216.
- Barton H, Torrence R, Fullagar R (1998) Clues to stone tool function re-examined: Comparing starch grain frequencies on used and unused obsidian artefacts. J Archaeol Sci 25:1231–1238.
- 27. Johansen DA (1940) Plant Microtechnique (McGraw-Hill, New York).
- Tateoka T (1962) Starch grains of endosperm in grass systematics. Bot Mag Tokyo 75:377–383.
- 29. Seidemann J (1966) Starke Atlas (Paul Parey, Berlin).
- 30. Sinitsyn AA, Sinitsyna GV, Spiridonova EA, Bogdanov DN (2004) Kostenki 16 (Uglyanka). Kostenki and the Early Upper Paleolithic of Eurasia: General Trends, Local Developments, Guide and Abstracts for the International Conference Devoted to 125th Anniversary of Palaeolithic Discovery at Kostenki, eds Anikovich MV, Platonova NI (Voronezh, Russian Academy of Sciences), pp 60-65 (in Russian, English).
- 31. Pignatti S (1982) The Flora of Italy (Edagricole, Bologna, Italy) (in Italian)
- Bobrov EG, Cherepanov SK, eds (1998) Flora of the USSR XXVIII (Koeltz Scientific Books, Koenigstein, Germany).
- Bobrov EG, Tsvelev NN, eds (2001) Flora of the USSR XXIX (Koeltz Scientific Books, Koenigstein, Germany).
- 34. Bush NA, ed (1970) Flora of the USSR VIII (Israel Program for Scientific Translations, Jerusalem).
- 35. Komarov VL, ed (1970) Flora of the USSR V (Israel Program for Scientific Translations, Jerusalem).
- Rozhevits R, Shishkin BK, eds (1963) Flora of the USSR II (Israel Program for Scientific Translations, Jerusalem).
- Shishkin BK, Bobrov EG, eds (1972) Flora of the USSR XXIV (Israel Program for Scientific Translations, Jerusalem).
- Shishkin BK, Bobrov EG, eds (1986) Flora of the USSR XV (Koeltz Scientific Books, Koenigstein, Germany).
- Shishkin BK, Bobrov EG, eds (1995) Flora of the USSR XXVI (Koeltz Scientific Books, Koenigstein, Germany).
- 40. Shishkin BK, Bobrov EG, eds (1997) *Flora of the USSR XXVII* (Koeltz Scientific Books, Koenigstein, Germany).
- 41. Shishkin BK, ed (1970) Flora of the USSR VII (Israel Program for Scientific Translations, Jerusalem).
- 42. Shishkin BK, ed (1977) Flora of the USSR XXI (Israel Program for Scientific Translations, Jerusalem).
- Shishkin BK, ed (1985) Flora of the USSR III (Koeltz Scientific Books, Koenigstein, Germany).
- Shishkin BK, ed (1990) Flora of the USSR XXV (Koeltz Scientific Books, Koenigstein, Germany).
- Shishkin BK, Yuzepchuk SV, eds (1987) Flora of the USSR XX (Koeltz Scientific Books, Koenigstein, Germany).